in sink erator

PROJECT:



LIGHT DUTY MODEL LC-50

COMMERCIAL DISPOSER FOR LIGHT DUTY FOODSERVICE USE

PRODUCT FEATURES & SPECIFICATIONS

- IDEAL FOR LIGHT DUTY APPLICATIONS
 - Coffee shops
 - Convenience stores
 - Quick service restaurants
 - Assisted living or nursing stations
 - Business & Industry facilities

PRODUCT OVERVIEW

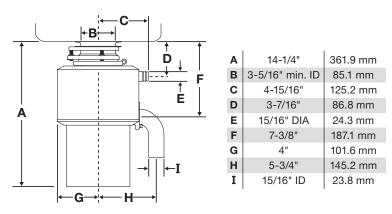
- Foodservice design with the ease and flexibility of a household unit
- Disposer mounting included with unit fits standard 3-1/2" to 4" (88.9 mm to 101.6 mm) sink opening — no welding required!
- Standard wall switch operates the disposer
- Automatic reversing motor for longer life and trouble-free operation
- Stainless steel grind chamber
- Cast nickel chrome cutting element
- 35 lb. (15.9 kg) shipping weight
- 1/2 HP continuous-duty commercial motor
- 1725 RPM
- Single Phase

ELECTRICAL SPECIFICATIONS

- □ LC50-11 120V, 60 Hz, 5.8 amps, **CUL**
- □ LC50-12 230V, 50/60 Hz, 375 watts
- □ LC50-13 220-240V, 50 Hz, 375 watts, CE, supplied with shuko plug
- □ LC50-15 120V, 60 Hz, 5.8 amps, **NOM**
- □ LC50-18 220-240V, 50 Hz, 375 watts, **CE**, supplied with UK plug

IMPORTANT: The model LC-50 is designed specifically for **light duty** foodservice use. Use of this disposer in applications other than those named above may void your warranty. If you are unsure of a potential application, call the factory at 1-800-845-8345.

DIMENSIONS



NOTE: Plumb 1-1/2" (38.1 mm) waste line to prevent standing water in disposer motor housing.

A complete collection of our product drawings is available for download at the InSinkErator Revit/CAD
Library, which can be found at www.insinkerator.com/foodservice. Product information is also accessible
on The KCL CADalog. More information is available from KCL at www.kclcad.com.



ON-SITE

WARRANTY



4700 21st STREET RACINE, WI 53406 TEL: 800-845-8345 FAX: 262 554-3620 www.insinkerator.com

1

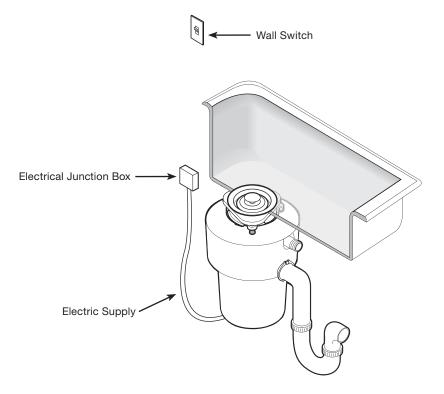
The Emerson logo is a trademark and a service mark of Emerson Electric Co.



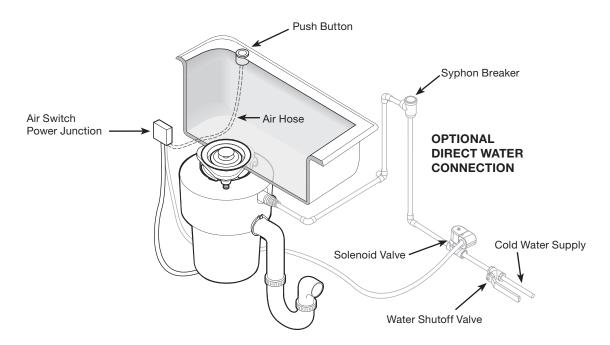
InSinkErator is a business unit of Emerson Electric Co.

InSinkErator ©2019

Form No. F198-19B-83-10



INSTALLATION WITH REMOTE AIR SWITCH AND OPTIONAL DIRECT WATER CONNECTION



NOTE: InSinkErator Commercial Air Switch (Part No. 13754) is available for 120V model only.